

# COMMUNITY HEALTH NEEDS

# **ASSESSMENT**

St. Charles Bend Community Benefit Department

2020-2022



## Message from Leadership

St. Charles Health System has a bold organizational vision: *Creating America's healthiest community, together.* 

This vision is our destination. It is the end-goal we are attempting to reach where we can proudly say that to live in Central Oregon is to live in a place where health comes first.

We know that to achieve this vision, we must first look hard at the barriers to health that exist in our communities today and do all that we can to address them through our support of community programs, of wellness initiatives and by looking at ways to improve access to care.

This work goes hand in hand with the efforts we are making inside our health system to build a culture of continuous improvement. We are striving every day to make our processes more efficient and the care we provide safer for those in need. Our strategic goals also include improving the health rankings of Crook, Deschutes and Jefferson counties within the next 10 years.

Of course, we can't achieve these goals on our own. The information presented in the following pages helps us determine which nonprofit organizations we will support through donations of time, dollars and supplies. In turn, we depend on those groups to provide safety net services throughout the region as we all work together toward making our vision a reality.

Sincerely,

Joseph Sluka President and CEO St. Charles Health System Jennifer Welander Chief Financial Officer St. Charles Health System

## **Table of Contents**

Executive Summary	4
St. Charles Health System	4
St. Charles Bend	4
Identifying significant health needs	4
Background	4
Methodology	5
St. Charles Bend significant health needs	5
Communication plan	6
Introduction	7
Mission, vision and values	7
Community Benefit	7
Health System Strategy	7
St. Charles Bend	8
Community health needs assessment overview	9
Community Defined	10
Demographics	10
Deschutes County facts:	11
Community health needs assessment background and collaboration	14
Data collection and analysis methods	14
Methodology—secondary research	14
Methodology—primary research	14
Additional Methodology	15
Information gaps	15
Summary of key findings	16
2019 County Health Rankings health indicators	16
2019 Central Oregon Regional Health Assessment	17
Healthy Communities Institute health indicators	19
Surveys	23
St. Charles Bend identified and prioritized health needs	27
Clinical resources available to address significant health needs	29
Next steps: Implementation strategy	30
References	31

Appendices	32
Appendix I: Previous CHNA efforts and progress	32
St. Charles Bend 2017-19 Implementation Plan update	32
Appendix II: IRS compliance	37
Appendix III: St. Charles Bend potential community resources	38

## **Executive Summary**

## St. Charles Health System

Headquartered in Bend, Oregon, St. Charles Health System Inc. is an integrated delivery system that provides a full range of quality, evidence-based health care services within a 32,000-square-mile area in Central and Eastern Oregon. The health system owns and operates St. Charles medical centers in Bend, Redmond, Prineville and Madras, family care clinics in Bend, Madras, Prineville, Redmond, Sisters and La Pine, The Center for Women's Health in Redmond, Immediate Care clinics in Bend and La Pine and Behavioral Health clinics in Bend and Redmond.

#### St. Charles Bend

St. Charles Bend is a not-for-profit, 292-bed, Level II Trauma Center located in Bend, Oregon. St. Charles Bend is one of two hospitals located in Deschutes County and delivers a wide range of quality medical services to the residents throughout the region.

## Identifying significant health needs Background

As defined by federal regulations of the Patient Protection and Affordable Care Act (PPACA), signed into law on March 23, 2010, each not-for-profit hospital facility must complete a Community Health Needs Assessment (CHNA) and accompanying CHNA implementation strategy once every three years. The objective of a CHNA is to identify community health needs with the goal of improving the health status of a population. It is an ongoing process undertaken to:

- identify strengths and needs of a community
- enable the community-wide establishment of health priorities
- facilitate collaborative action planning directed at improving community health status and quality of life

In 2014, the above mentioned regulations were updated. The updated final rules were issued on Dec. 31, 2014 and applied only to taxable years beginning after Dec. 29, 2015. One of the major updates to these guidelines relates to what must be included in the CHNA. In short and most notably:

- when data is obtained from an external source, the CHNA report may cite the source material rather than describe the method by which the data was collected
- in the event the hospital solicits but cannot obtain input from a source, the CHNA report must describe the hospital's efforts to solicit input from such sources
- the report must include an evaluation of the impact of any actions taken since the hospital facility finished conducting its immediately preceding CHNA, to address the significant health needs identified in that hospital's prior CHNA(s)
- hospitals no longer must include a description of potential measures to address the significant needs that have been identified, but must still include a description of potential resources identified through the CHNA to address the needs

Although this document in full reflects and meets all of the updated regulations, the above is not a full description of those regulations. To see all of the updated requirements, please visit <a href="https://www.irs.gov/pub/irs-drop/n-11-52.pdf">https://www.irs.gov/pub/irs-drop/n-11-52.pdf</a>.

### Methodology

In order to prioritize the varied health needs of Deschutes County, the defined community served by St. Charles Bend, an extensive review of existing health data, community partner information and a professionally facilitated phone survey were conducted and completed as part of the CHNA research.

The St. Charles Health System Community Benefit department began the CHNA process by first compiling, reviewing and analyzing secondary information available including information at the local, state and national level of the population's health. Once the initial analysis of the secondary data was complete, the team continued the process by performing phone surveys of the St. Charles Bend community during the fourth quarter of 2018 through a contractual partnership with Davis, Hibbits and Midghall (DHM) Research. In addition, the CHNA was developed with data, input and information that was gathered via collaboration between the St. Charles Community Benefit department and Central Oregon Health Council. Data was gathered using focus groups, community advisory council input and stakeholder interviews.

## St. Charles Bend significant health needs

At the end of this process, St. Charles Bend representatives reviewed all of the available information, including:

- Most recent health data
- Input from community members with expertise in their field and this region
- Community survey results
- Community assets available to address needs

After this review, the significant health needs were identified as follows:

- 1. Stable Housing & Supports
  - a. Housing
  - b. Housing Supports for High Utilizers
  - c. Homelessness
- 2. Address Poverty & Enhance Self Sufficiency
  - a. Living Wage Jobs
  - b. Homelessness
  - c. Poverty
  - d. Cost of healthy foods/food insecurity
  - e. High school graduation
- 3. Upstream Prevention: Promotion of Individual Well-Being
  - a. Early Childhood Education & Development
  - b. Childcare
  - c. Immunizations

- d. Adverse Childhood Experiences (ACEs) (across the lifespan)
- 4. Substance & Alcohol Misuse Prevention & Treatment
  - a. Alcohol
  - b. Tobacco
  - c. Other Drugs
  - d. Marijuana
- 5. Behavioral Health: Increase Access and Coordination
  - a. Mental Health
  - b. Behavioral Health
  - c. Suicide
  - d. Emotional Health
- 6. Promote Enhanced Physical Health Across Communities
  - a. Cardiovascular disease (CVD)
  - b. Diabetes
  - c. Obesity
  - d. Preventable Diseases

## Communication plan

On December 12, 2019 the St. Charles Health System Board of Directors reviewed, approved and adopted the St. Charles Bend CHNA.

The 2020 - 2022 CHNA will be made widely available to the public via our St. Charles Health System website, digital platforms and internally via our intranet, along with the immediately preceding CHNA, prior to Dec. 31, 2019, and in hardcopy format when requested. All who participated in the CHNA research along with other community partners will be notified of the finalized document, provided instructions on how to garner a copy of the assessment and will be encouraged to share it with their constituents.

## Introduction

### Mission, vision and values

Our Vision: Creating America's healthiest community, together.

Our Mission: In the spirit of love and compassion, better health, better care, better value.

#### Our Values:

- Accountability
- Caring
- Teamwork

Recognizing that St. Charles Health System has grown and changed dramatically over the past decade, the St. Charles Board of Directors adopted a new vision, mission and values in 2013 that outlines the organization's path for the future. The bold vision statement is our ultimate destination. Our values are the tools we will use each day to achieve our vision and our mission is the heart that drives our actions and keeps us committed to caring for our community.

## **Community Benefit**

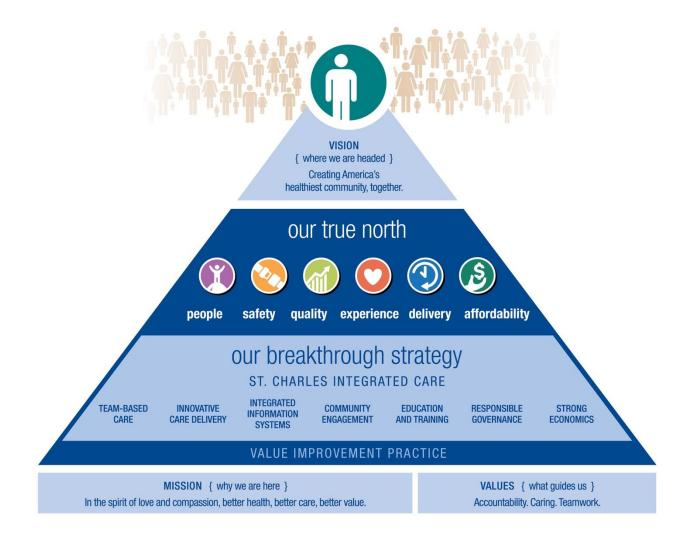
St. Charles Health System officially created the Community Benefit department in early 2012. Each of the facilities in the system has always had programs and services designed to improve health, increase access and provide treatment and promote health and healing for the populations served. The Community Benefit department was created as a way to ensure the system and each of its facilities were tracking and reporting these programs and how they were meeting the other state and federal guidelines for tax-exempt organizations.

This department is dedicated to providing solid research methodology and community involvement to determine the unmet health needs of the communities we serve. The Community Benefit task force, the group that approves the health system's community benefit expenditures, is also chaired from this department. The Community Benefit department tracks each hospital facility's annual community benefit totals and submits these numbers to required government agencies. The St. Charles Bend 2018 Community Benefit expenditures are detailed on page 9.

For any questions related to the Community Benefit department or the Community Benefit task force, please email <a href="mailto:communitybenefit@stcharleshealthcare.org">communitybenefit@stcharleshealthcare.org</a>.

## Health System Strategy

In early 2016, St. Charles Health System drafted a new strategic plan that laid out the organization's direction for the next decade. This plan included the organization's *True North, Breakthrough Strategy of Integrated Care,* along with goals related to our mission, vision and values. The diagram depicting this plan can be found on the following page:



As shown in the diagram, the 10-year goal for the health system is for the three counties served by our hospital facilities to become the top ranked counties in Oregon by the Robert Wood Johnson Foundation's County Health Rankings. The health of the community is central to our strategic direction and is something the health system is taking head on. By linking our success to a ranking of our defined communities, St. Charles has made it clear that the community and improving the population's health is a major priority in all that we do.

#### St. Charles Bend

The first St. Charles hospital in Bend officially opened in 1918 on the banks of the Deschutes River. It was operated by five Sisters of St. Joseph with the mission to "care for all or care for none." The current Bend hospital opened in 1975 shortly after becoming a community not-for-profit organization, and maintained an affiliation with the Catholic Church until February 2010. The spirit of compassionate caring first fostered by the Sisters of St. Joseph is alive and well at St. Charles Bend today.

In 2018, St. Charles Bend provided more than \$129,422,691 in community benefit to the population it serves. This includes:

St. Charles Bend 2018 Community Benefit Totals			
Community Benefit Type	Amount		
Charity Care at Cost	\$11,932,092		
Unreimbursed Cost of Medicaid	\$51,103,005		
Unreimbursed Cost of Medicare	\$57,757,456		
Unreimbursed Cost of Other Public Programs	\$6,919,604		
Community Benefit Activity	\$1,710,534		
TOTAL	\$129,422,691		

### Community health needs assessment overview

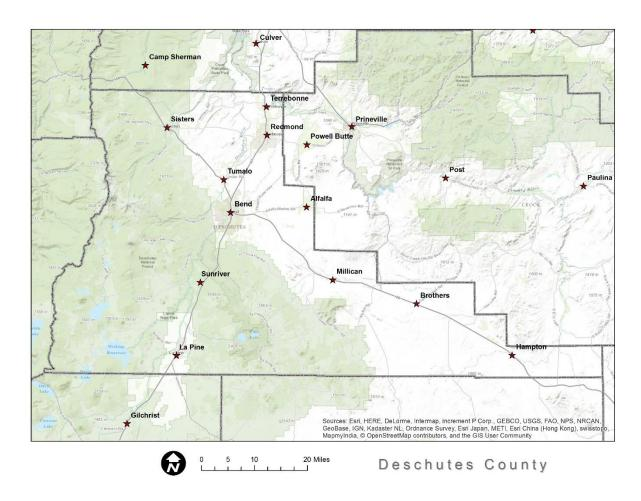
The objective of a CHNA is to identify community health needs with the goal of improving the health status of a population. It is an ongoing process undertaken to:

- Identify the strengths, the greatest needs and the health care service gaps of the communities served by St. Charles Health System and position St. Charles in a way to best leverage its strengths to respond to these needs
- Enable community-wide establishment of health priorities and seek to identify actions that will lead to measureable health improvements
- Determine which community organizations and nonprofits will further the mission of St.
   Charles through partnerships
- Facilitate collaborative action planning with the community directed at improving community health status and quality of life

The CHNA takes into account the health status of the population throughout a community relying on both primary and secondary data and statistics. After identifying key data, the health needs are then prioritized and the hospital recommends a strategy to address these needs and improve the overall health of the population. This will be the foundation for the St. Charles Bend community benefit efforts for the next three years.

## **Community Defined**

St. Charles Bend's community has been defined as Deschutes County which includes the communities of Bend, La Pine, Redmond, Sisters, Sunriver, Terrebonne and Tumalo. Below is a map of Deschutes County, which is neighbored by Crook County to the East and Jefferson County to the North.



When reviewing data points and other documented material, it became clear that in order to pull meaningful information accurately, with the ability to compare our defined community's health status to other communities, defining our facility communities by geographic counties made the most sense. By doing so, information such as the Robert Wood Johnson Foundation County Health Rankings & Roadmaps, could be utilized for county health comparison and overall planning and goal setting in relation to the facility CHNA and implementation strategy, as well as linked to our health system's overall strategic goals and direction.

## Demographics

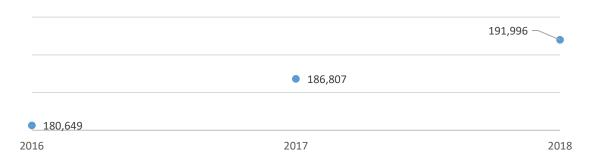
The St. Charles Bend community, as stated previously, is represented by Deschutes County data/information. Although information is available at the county level for most indicators, much of that information is not current—i.e. from the current or immediately preceding year—which does create an information gap, estimation is also done by data sources but we do not feel that this negates the results of the assessment.

### **Deschutes County facts:**

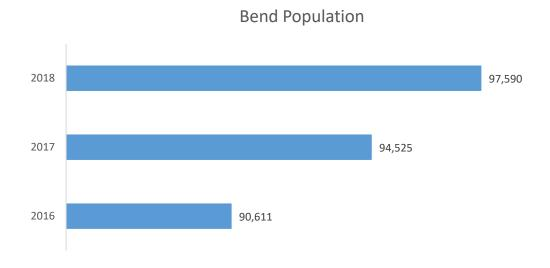
According to the United States Census Bureau, Deschutes County is an area of more than 3,018 square miles<sup>1</sup> located in the center of the state of Oregon. It is one of the counties in the "tri-county" region St. Charles serves along with Crook and Jefferson counties, and is the most urban of the three.

Deschutes County's population rate of growth has slowed but the number of people moving to Deschutes County has remained stable at approximately 5,000 individuals per year.





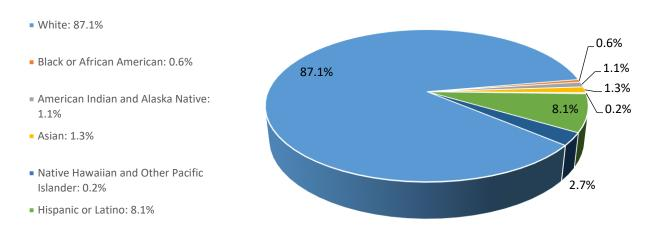
Deschutes County continues to be one of the fastest growing counties in Oregon with Bend experiencing the majority of the influx.



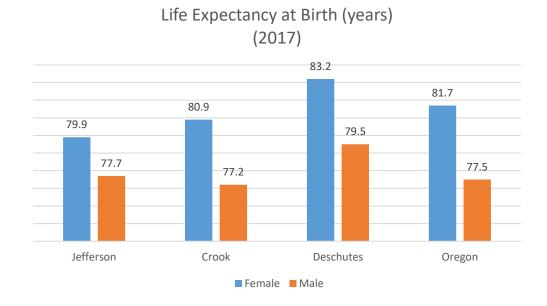
<sup>&</sup>lt;sup>1</sup> Visit <a href="https://www.census.gov/quickfacts/table/PST045215/41017">https://www.census.gov/quickfacts/table/PST045215/41017</a> for more information.

The majority of the population falls under the *White alone* race category at more than 87 percent, with the second largest group falling under the *Hispanic or Latino* at a little over 8 percent<sup>2</sup>.





The median household income in 2017 was \$59,152, up from \$49,584 in 2014. In comparison, in the same year, Crook County's median household income was \$41,777, and Jefferson County's was \$48,464. The high school graduation rate in Deschutes County was 93 percent in 2016. The life expectancy at birth for Deschutes was 81.3 years, Crook was 78.9 years and 78.7 years for Jefferson County<sup>3</sup>.

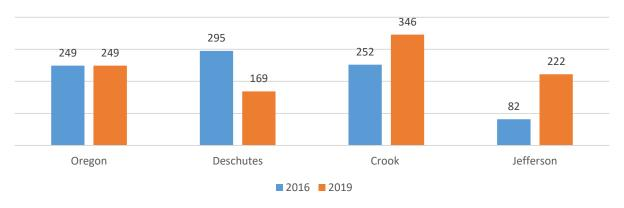


<sup>&</sup>lt;sup>2</sup> Visit http://www.census.gov/quickfacts/table/PST045215/41031,41013,41017 for more information.

<sup>&</sup>lt;sup>3</sup> Visit <a href="http://cohealthcouncil.org/regional-assessments/">http://cohealthcouncil.org/regional-assessments/</a> for more information.

The violent crime index, represented at the county level, indicates a wide variation in crime levels across the tri-county region. The crime index for Deschutes County saw a sharp decline from our previous CHNA, 295 per 100,000 population to 169 per 100,000 population<sup>4</sup>.

Violent Crimes per 100,000 population (2014 & 2016)



https://www.countyhealthrankings.org/app/oregon/2019/rankings/deschutes/county/outcomes/overall/snapshot for more information.

<sup>&</sup>lt;sup>4</sup> Visit

# Community health needs assessment background and collaboration

St. Charles conducted this CHNA to analyze the health status of the communities it serves in Central Oregon. Based on research outcomes, programs and services will be aligned to address, identify and prioritize local and regional health concerns.

## Data collection and analysis methods

### Methodology—secondary research

The process began by compiling, reviewing and analyzing secondary information available including information at the local, state and national level of the population's health. All information used in this report was taken from the most recent information available from the listed resources. Secondary information sources included:

- The Robert Wood Johnson Foundation's 2019 County Health Rankings
- The Healthy Communities Institute (HCI) Dashboard
- Central Oregon Health Council (COHC) 2019 Central Oregon Regional Health Assessment (CORHA) and 2020 - 2023 Central Oregon Regional Health Improvement Plan (CORHIP)

A more detailed description of these resources and the information gleaned from them can be found in the *Summary of key findings* section of this document beginning on page 16.

#### Methodology—primary research

The CHNA was conducted using many forms of data collection and analysis including the following primary research:

**Surveys:** DHM Research conducted telephone interviews of more than 700 residents throughout the communities (Crook, Deschutes and Jefferson Counties), served by a St. Charles facility to determine the health-related priorities of the population residing in Central Oregon. The survey was designed to establish a baseline of importance, priorities and needs around health and wellness, including access, quality and cost. Respondents were contacted from a list of registered voters, which included cell phones. In gathering responses, a variety of quality control measures were employed, including questionnaire pre-testing and validation. A link to the full DHM Research questionnaire and results can be found in the References page.

**Community Input:** Community input was gathered via a collaboration between the St. Charles Health System Community Benefit department and Central Oregon Health Council. The CHNA was developed with data, input, and information from a wide variety of health and community-based organizations, stakeholders and community members. The input was gathered from the Central Oregon Health Council's Community Advisory Council, a number of health-related advisory boards and groups, and via numerous community focus groups throughout the region. Individuals (such as traditional health workers/peer support specialists/community health

workers) and organizations were asked to share their expertise through a health equity and social determinants of health lens. You can see a list of contributors by accessing the 2019 Central Oregon Regional Health Assessment, link is provided in the Reference page section of this CHNA.

## Additional Methodology

Previous CHNA reports were made available on the St. Charles Health System website and can be found at <a href="http://www.stcharleshealthcare.org/Healthy-Communities/Community-Health-Department/Community-Health-Needs-Assessment">http://www.stcharleshealthcare.org/Healthy-Communities/Community-Health-Department/Community-Health-Needs-Assessment</a>. Feedback was solicited and readers were encouraged to provide comments and questions regarding the documents by emailing the Community Benefit department at <a href="mailto:communitybenefit@stcharleshealthcare.org">communitybenefit@stcharleshealthcare.org</a>. St. Charles Bend did not receive any comments or questions related to its 2017 - 2019 CHNA or Implementation Plan.

## Information gaps

The most current data available drove the comparison and analysis process for the Community Benefit team. However, the secondary public data available was often not current, with some information gaps and sample sizes so small they may provide statistically unreliable estimates.

Primary data was collected via surveys and interviews. The responses reflect the opinions of the survey and interview respondents and may not reflect the needs of the entire community. Quantitative information for demographic and health status was available at the county level. Furthermore, as it becomes harder to reach residents by phone, particularly in rural areas and under the age of 35, the respondents of the phone survey are more likely than in years past to be 55 years of age or older.

## Summary of key findings

## 2019 County Health Rankings health indicators

The 2019 County Health Rankings define Deschutes County as the **fifth healthiest county in the state of Oregon**, out of the 35 ranked<sup>5</sup>. Two scores were averaged together to get this final outcome:

- Health outcomes: based on how long people live (mortality) and how healthy people feel while alive (morbidity)
- Health factors: includes health behaviors, clinical care, social, economic and physical environment

Deschutes County Rankings				
	2016	2019		
	Ranking out of 36	Ranking out of 35		
Health Outcomes	5	5		
Health Factors	5	4		
Overall	5	5		
Ranking:				

Deschutes County is the only county serviced by a St. Charles facility that was in the top 10 of the 2019 overall rankings. The following list shows, in no particular order, which health factors the County Health Rankings suggest should be examined more closely in Deschutes County—a (\*) denotes recommended health factors that have remained unchanged since 2016 and (\*\*) denotes recommended health factor that have remained unchanged since 2013:

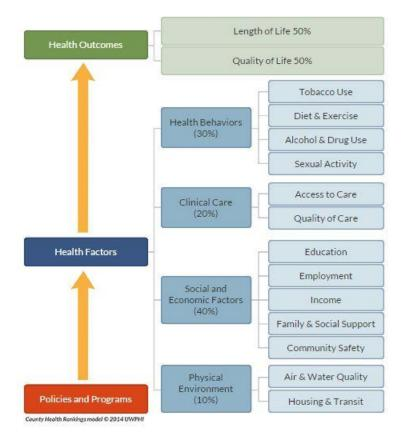
- Adult smoking\*\*
- Excessive drinking\*
- High school graduation rate\*\*
- Severe housing problems\*\*

The *Rankings* are based on the latest data publically available for each county and are unique in their ability to measure the overall health of each county in all 50 states on the multiple factors that influence health.

The following diagram shows the basic methodology used for the County Health Rankings.

St. Charles Bend

<sup>&</sup>lt;sup>5</sup> More information can be found at <a href="https://www.countyhealthrankings.org/app/oregon/2019/rankings/deschutes/county/outcomes/overall/snapshot">https://www.countyhealthrankings.org/app/oregon/2019/rankings/deschutes/county/outcomes/overall/snapshot</a>



County Health Rankings, "Our Approach" Model, retrieved at http://www.countyhealthrankings.org/our-approach.

### 2019 Central Oregon Regional Health Assessment

In 2010, public and private health leaders in Central Oregon came together to form a tri-county public/private consortium of providers, payers, public health and safety net interests serving primarily the Medicaid population. The 2011 Legislature passed SB 204 which provided the legal platform for a public/private partnership to exist, and formalized the process for a four-year Regional Health Improvement Plan that would replace all state mandated strategic plans and assessments for public health, mental health, alcohol and drug and children's services within the three counties. Known now as the Central Oregon Health Council, this body serves as the governance entity for the region's Coordinated Care Organization, the payer for the region's Managed Medicaid population. St. Charles Health System was a founding member of the Council, and still serves as a key board member and strategic driver of its mission.

Under the direction of the COHC, the public health departments of Crook, Deschutes and Jefferson counties and St. Charles Health System collaborated with many other regional partners to create the 2019 Central Oregon Regional Health Assessment, the document that precedes the 2020 - 2023 Central Oregon Regional Health Improvement Plan. Participating on the council are each of the three county health department executive directors, as well as leaders from other local organizations, who are acknowledged as experts in their fields for their particular communities. These individuals represent the populations of their communities and

bring the needs of these populations to the forefront of the discussion. Their populations include all socioeconomic levels, minorities and the underserved.

Four types of assessments were used to collect more broad, inclusive and representative data to be used in the development of the CORHA. The four assessments are **Health Status**, **Themes and Strengths**, **Forces of Change**, and **Public Health System** assessments. These assessments help provide an overview of topics addressed by the regional health delivery system. Here is a brief description of each assessment:

- Health Status Assessment: Quantitative health indicators describing the health status of communities in Central Oregon.
- Themes and Strengths Assessment: Community focus groups hosted to capture community members' experiences with health in Central Oregon.
- Forces of Change Assessment: Targeted focus groups hosted to identify external threats and opportunities. These include political and social issues affecting Central Oregon.
- Public Health System Assessment: Public Health Modernization Assessment Gaps Analysis.

After reviewing all of the data presented to them, the COHC Board of Directors and Community Advisory Council selected the following 2020 - 2023 CORHIP priorities on Sept. 12, 2019:

- 1. Upstream Prevention: Promotion of Individual Well-Being
  - a. Early Childhood Education & Development
  - b. Childcare
  - c. Immunizations
  - d. ACEs (across the lifespan)
- 2. Promote Enhanced Physical Health Across Communities
  - a. CVD
  - b. Diabetes
  - c. Obesity
  - d. Preventable Diseases
- 3. Behavioral Health: Increase Access and Coordination
  - a. Mental Health
  - b. Behavioral Health
  - c. Suicide
  - d. Emotional Health
- 4. Substance & Alcohol Misuse Prevention & Treatment
  - a. Alcohol
  - b. Tobacco
  - c. Other Drugs
  - d. Marijuana

- 5. Stable Housing & Support
  - a. Housing
  - b. Housing Supports for High Utilizers
  - c. Homelessness
- 6. Address Poverty & Enhance Self Sufficiency
  - a. Living Wage Jobs
  - b. Homelessness
  - c. Poverty
  - d. Cost of healthy foods/food insecurity
  - e. High school graduation

To see the full report, please visit <a href="http://cohealthcouncil.org/regional-assessments/">http://cohealthcouncil.org/regional-assessments/</a>.

St. Charles Bend will work with these organizations and others to craft the implementation strategy—the action plan resulting from the CHNA—for the St. Charles Bend community. These partnerships will help meet these needs through current and enhanced programming, new initiative development and increased prioritization of community health needs.

### Healthy Communities Institute health indicators

The Healthy Communities Institute (HCI) developed and maintains a high-quality data and decision support system designed to improve indicator tracking, best practice sharing and community development. The HCI platforms support health organizations in their community and population health strategies. The system measures and tracks changes in quality of life and outcomes for populations in cities and communities around the world.

St. Charles Health System began its partnership with HCI in late 2012 and a unique dashboard for each of the communities served by a St. Charles facility was created. The dashboards are reviewed and discussed intermittently throughout the year by St. Charles Health System Community Benefit department caregivers, with extra time spent during the tri-annual CHNA process cycle. During this process, indicators are analyzed in more detail and potential improvement plans and resources are discussed. In reviewing the available and most up-to-date information during this CHNA cycle, the following indicators were of highest concern for Deschutes County and the St. Charles Bend defined community:







(2008-2011)







Food Insecure Children Likely Ineligible for Assistance

41%

(2017)



OR Counties



U.S. Counties



OR Value (37%)



US Value Prior Value (21%) (36%)



Trend

Adults who Binge Drink: Males

25.7%

(2010-2013)



OR Counties



OR Value (22.4%)



Prior Value (18.1%)



Trend



HP 2020 Target (24.2%)



Renters Spending 30% or More of Household Income on Rent

52.8%

(2013-2017)



OR Counties



U.S. Counties



OR Value (52.4%)



US Value (50.6%)



Prior Value (51.7%)



Trend

Severe Housing Problems

20.7%

(2011-2015)



OR Counties



U.S. Counties



OR Value (20.0%)



Trend



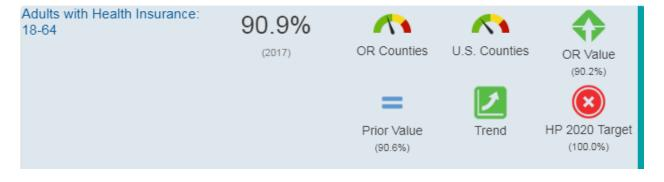
US Value (18.4%)



Prior Value (21.4%)



HCI also found the following indicators to be the greatest strengths for Deschutes County and the St. Charles Bend defined community:



## Children with Health Insurance



(2017)



OR Counties



U.S. Counties



OR Value (96.3%)



Prior Value (96.4%)



Trend



HP 2020 Target (100.0%)

## Primary Care Provider Rate

106

Providers per 100,000 population

(2016)



**OR** Counties U.S. Counties



OR Value (92)



US Value (75)



Prior Value (109)



Trend

#### Adults with Diabetes

4.5%

(2010-2013)



OR Counties



OR Value (8.2%)




US Value (10.5% in 2017)



Prior Value (5.8%)



Trend



22

21.8%

(2010-2013)



OR Counties



OR Value (25.9%)



US Value (31.3% in 2017)



Trend



HP 2020 Target (30.5%)

Prior Value (17.2%)



To view these dashboards in full, please visit <a href="http://www.stcharleshealthcare.org/Healthy-Communities/CHNA">http://www.stcharleshealthcare.org/Healthy-Communities/CHNA</a>.

## Surveys

During the fourth quarter of 2018, St. Charles Health System contracted with DHM Research to perform a needs assessment to aid in determining the health-related priorities of the population residing in Central Oregon. More than 700 telephone surveys were conducted across the St. Charles Health System service region. These telephone surveys took place during the month of December respondents were contacted from multiple lists including cell phones. The sampling included individuals from all age, employment, ethnicity, income and education segments. A full description of the survey process and a listing of the survey questions can be found by clicking on the link provided in the References page of this CHNA.

The DHM report provided valuable information for St. Charles Health System and the CHNA. The summary and recommendations from the report, including observations specific to St. Charles Bend include the following:

Residents in Central Oregon share a positive outlook of their quality of life, and they believe the quality of the health care in their community is good.

- Bend/La Pine residents are the most satisfied (97 percent).
  - o Individuals who are rent burdened and spend more than one-third of their takehome pay on housing are much less likely to share this positivity when compared to residents who are not rent burdened (86% to 97%).

## Affordable housing continues to be a top priority for residents, while concerns about jobs continue to slip as the economy improves.

From a list of possible issues that could most improve the health of the community, one in five residents point to affordable housing (22%)

 Concerns about housing have not grown in the past two years (up only 2 percentage points from 2016), but instead have remained level. This, too, reflects statewide research.

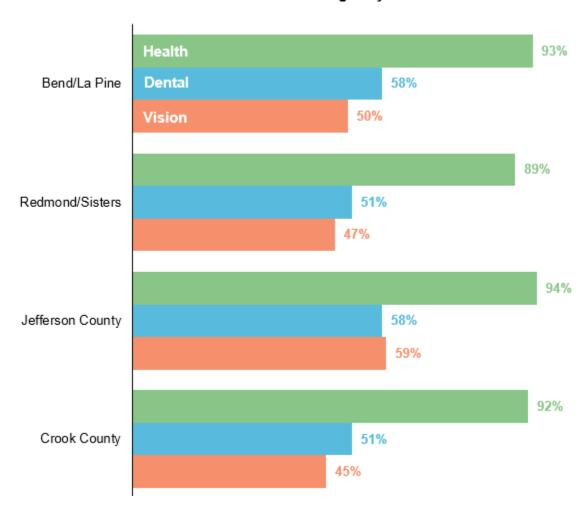
Residents have become increasingly less likely to say that jobs are the one thing from a list of possible issues that could most improve health in the community.

o In 2013, 34% of residents said that jobs would most improve health. In 2016, that figure fell to 20%, and today, it stands at 15%. Bend/La pine is 16%.

## Health insurance coverage remains high overall, but insurance rates for residents under 35 continue to lag behind those for older residents.

Across the region, 92% of residents report carrying health insurance, and about half carry dental and vision insurance (55%, 50%). Insurance rates are similar across the four areas.

#### Health Insurance Coverages by Area



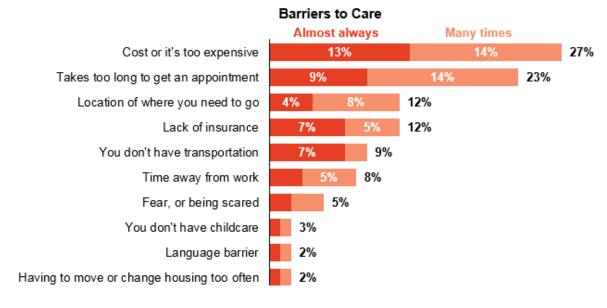
However, residents under 35 are somewhat less likely to carry health insurance. While 95% of residents over the age of 55 carry insurance, that figure dips slightly to 88% for residents 35–54. The insured rate dips again for residents 18–34, 86% of whom carry insurance.

### The biggest barriers to seeking care are cost and the wait time for appointments.

Residents are most likely to say that cost prevents them from seeking care almost always or many times (27%). Similarly, about one in four residents say that they are almost always or many times prevented from seeking care because it takes too long to get an appointment (23%).

On a positive note, the proportion of residents who cite cost as a barrier to seeking care has fallen significantly over the past few years. In 2013, more than four in ten residents said cost was a barrier (42%), a figure that fell noticeably by 2016 (37%). That figure has continued to decline to 27% today.

28% of Bend/La Pine residents considered it a barrier



Perhaps even more importantly, concerns about cost have fallen for two key groups over the same period of time: residents under 35 and those with lower incomes. Back in 2013, more than half of young residents and those with incomes of less than \$45,000 per year said that cost was a barrier to care (54%, 53%). Today, those figures have dropped to 43% for people under 35 and to 32% for those with lower incomes.

Residents primarily turn to their doctor or a local clinic when they need medical care that is not life threatening, and over half of residents rely primarily on their doctor for information about health.

A plurality of residents say they would first visit their doctor's office if they needed medical care (40%), followed by a walk-in clinic (28%). Still, about 14% indicate that they would go to the emergency room for care that is not life threatening.

The ER is a more common choice for residents in Jefferson County, 23% of whom say it would be their first line of defense—an even more popular choice in that county than a walk-in clinic, reflecting geographic differences in accessing to facilities (21%).

 7% of Bend/La Pine residents said they would seek non-life-threatening medical care at the ER first

Residents also rely predominantly on their doctor or a health professional for information about health (57%). The internet is also a popular choice for this type of information (32%). These two sources have remained the two most common sources over time, with few changes year to year.

#### For the St. Charles Bend community, the top-rated health issues included:

- 1. Old age—general
- 2. Staying healthy, staying alive
- 3. Affordable access to health care

#### When asked what would improve their overall quality of life:

- 1. Wellness and prevention programs
- 2. Improved transportation access to health care
- 3. Affordable housing
- 4. Living wage jobs
- 5. Dental Health

## When asked what would improve the health of the community most, the St. Charles Bend community responded:

- 1. Affordable housing
- 2. Living wage jobs
- 3. Education
- 4. Mental health programs
- 5. Wellness and prevention programs

The responses to the telephone survey show improved conditions throughout the Central Oregon region with the improved economic conditions. We still see a difference between those individuals who report higher income and are homeowners than those individuals that are lower income and rent.

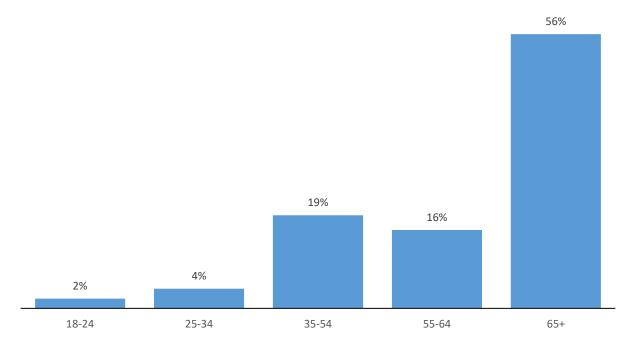
People with higher incomes are more likely to say that their overall quality of life is good. While 92% of residents with incomes of less than \$45,000 per year report a good quality of life, that figure increases to 98% for residents with incomes of more than \$75,000 per year. Similarly, those who are rent burdened and spend more than one-third of their take-home pay on housing are much less likely to share this positivity when compared to residents who are not rent burdened (86% to 97%).

#### Survey participants represent four areas in Central Oregon.

Participants are divided into four geographical areas: 28% Bend and La Pine (n=200); 22% Redmond and Sisters (n=152); 25% Jefferson County (n=179); and 25% Crook County (n=174).

#### Participants represent an older demographic than in previous surveys.

Due to the increasing difficulty of reaching residents in rural areas, and particularly residents under 35, the respondents in this survey are more likely than in years past to be 55 years of age or older.



Because older residents have different experiences with health care, this demographic shift is important to consider when comparing top line results from past surveys. To account for these differences, this report analyzes many data points by age, as well as age differences over time.

## St. Charles Bend identified and prioritized health needs

After both the secondary and primary research components were complete, all available information was reviewed, including:

- Most recent health data
- Input from community members with expertise in their field and this region specifically
- Community survey results
- Community assets available to address need

After this review, and based on all of the facts and circumstances present, a list of community needs important to the St. Charles Bend community was compiled and prioritized. The following significant health needs were selected and prioritized as such:

- 1. Stable Housing & Supports
  - a. Housing
  - b. Housing Supports for High Utilizers
  - c. Homelessness
- 2. Address Poverty & Enhance Self Sufficiency
  - a. Living Wage Jobs
  - b. Homelessness
  - c. Poverty
  - d. Cost of healthy foods/food insecurity
  - e. High school graduation
- 3. Upstream Prevention: Promotion of Individual Well-Being
  - a. Early Childhood Education & Development
  - b. Childcare
  - c. Immunizations
  - d. Adverse Childhood Experiences (ACEs) (across the lifespan)
- 4. Substance & Alcohol Misuse Prevention & Treatment
  - a. Alcohol
  - b. Tobacco
  - c. Other Drugs
  - d. Marijuana
- 5. Behavioral Health: Increase Access and Coordination
  - a. Mental Health
  - b. Behavioral Health
  - c. Suicide
  - d. Emotional Health
- 6. Promote Enhanced Physical Health Across Communities
  - a. Cardiovascular disease (CVD)
  - b. Diabetes
  - c. Obesity
  - d. Preventable Diseases

## Clinical resources available to address significant health needs

The St. Charles Bend community—Deschutes County—has a number of resources and health care related organizations that address many of the community's identified needs. Below you will find a listing of those resources and a brief description.

Resource/Facility	Description/Purpose
St. Charles Bend	Level II Trauma Center located in Bend, Oregon and the flagship facility of St. Charles Health System, offering specialty care and a number of outpatient clinics
St. Charles Redmond	48-bed hospital located in Redmond, Oregon offering a number of services as well as outpatient clinics
St. Charles Medical Group	The provider employment arm of St. Charles Health System, that includes physicians and medical providers in specialties including primary care, neonatology, pulmonology, oncology, general surgery, sleep medicine and more
Summit Medical Group Oregon	Organization offering both primary care as well as more than 30 specialties
Mosaic Medical	Federally qualified health center (FQHC) with a sliding scale for patients with limited or no medical insurance, OHP/Healthy Kids, private insurance and Medicare
Deschutes County Health Services	Mental and physical health programs, public health, child and family services and maternal health services
Central Oregon Pediatric Associates	Largest pediatric practice in the Central Oregon region
<b>BestCare Treatment Services</b>	Addiction services and rehabilitation
Advantage Dental	Largest provider of dental care services for Medicaid and indigent adults and children in the tri-county region

The above table is not meant to be all-encompassing, but instead an example of potential resources. In addition to medically based health care facilities, Deschutes County has a number of local organizations that serve the needs and support the populations of the St. Charles Bend

defined community. For a more in-depth list of potential community resources and assets, please see *Appendix III: St. Charles Bend potential community resources*.

## Next steps: Implementation strategy

The St. Charles Bend CHNA identified and prioritized needs that will be the basis for the subsequent St. Charles Bend Regional Health Implementation Strategy (RHIS). The implementation strategy is the written action plan resulting from the CHNA that addresses and responds to each of the needs identified for each of the St. Charles hospital facilities. In this plan, a description of how St. Charles intends to meet its prioritized needs will be included, as well as a description of the health needs that St. Charles does *not intend* to meet—and why. The needs that St. Charles Bend intends to work toward improving, become the St. Charles Bend priorities for the 2020 - 2022 CHNA/RHIS cycle. This plan will showcase plans to improve upon the selected priorities and move the dial toward community health improvement.

## References

- 1. **2019 Central Oregon Regional Health Assessment.** Retrieved at <a href="http://cohealthcouncil.org/regional-assessments/">http://cohealthcouncil.org/regional-assessments/</a>.
- 2. **Healthy Communities Institute**, "Community Data on St. Charles Health System Site." Retrieved at <a href="http://www.stcharleshealthcare.org/Healthy-Communities/CHNA">http://www.stcharleshealthcare.org/Healthy-Communities/CHNA</a>.
- 3. **Robert Wood Johnson Foundation**, "2019 County Health Rankings." Retrieved at <a href="https://www.countyhealthrankings.org/app/oregon/2019/rankings/deschutes/county/outcomes/overall/snapshot">https://www.countyhealthrankings.org/app/oregon/2019/rankings/deschutes/county/outcomes/overall/snapshot</a>.
- 4. **United States Census Bureau,** "Deschutes County, Oregon." Retrieved at https://www.census.gov/quickfacts/table/PST045215/41017.
- 5. **St. Charles Health System Telephone Survey,** "Community Health Needs Assessment." Retrieved at http://bit.ly/CHNASurvey20-22

## Appendices

## Appendix I: Previous CHNA efforts and progress

## St. Charles Bend 2017-19 Implementation Plan update

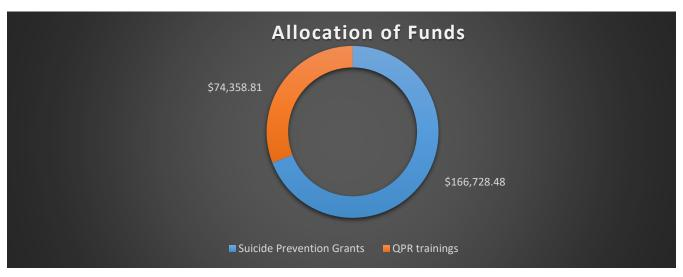
On October 28, 2016 the St. Charles Health System Board of Directors reviewed, approved and adopted the St. Charles Bend 2017 - 2019 Community Health Needs Assessment and in April 2017 the board reviewed and adopted the Community Health Needs Assessment Implementation Strategy document. The priority identified for fiscal years 2017 - 2019 was **Suicide Prevention.** 

This section of the report provides an evaluation, including actions that were taken and activities that occurred between January 2017 and September 2019 to address the priority listed above.

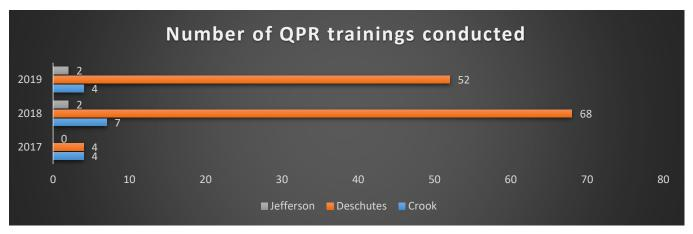
#### SUICIDE PREVENTION

- Explore the possibility of St. Charles Health System becoming a "Zero Suicide" organization in order to educate caregivers on suicide prevention
  - o St. Charles committed to become a "Zero Suicide" organization.
  - St. Charles Health System Caregivers attended The Oregon Zero Suicide Academy in September 2018. The Oregon Zero Suicide Academy's goal is to guide organizations through their zero suicide work.
  - o St. Charles Health System formed the Zero Suicide internal committee.
  - o Columbia Suicide Risk Assessment implemented in 100% of St. Charles clinics.
  - St. Charles Health System formed the Crisis Intervention Team to support caregivers impacted by suicide.
  - St. Charles Health System employee trained St. Charles nurses about caring for suicidal patients.
  - QPR (Question Persuade and Refer) and Mental Health First Aid trainings were offered to St. Charles Health System caregivers.
  - The Zero Suicide internal committee in partnership with other departments will continue to create a zero suicide organization.
- Create and promote a suicide prevention campaign throughout the tri-county area to increase awareness and knowledge of local resources
  - o St. Charles engaged with external organizations to promote suicide prevention.
  - Created a suicide prevention shirt that reads, "Your Life Matters" that is handed out to every person who attends a QPR training.
  - Provided \$50,000 to Lines for Life for the establishment of the Youth Line, a peer to peer youth crisis and support service line aimed at preventing suicides and transforming the culture around youth mental well-being.
  - St. Charles collaborated with local partners to expand educational outreach.
- Earmark organizational dollars for nonprofit organizations offering suicide prevention and awareness education

A total of \$241,087.29 was allocated to fund suicide prevention work.



- Actively encourage system and facility caregiver in-kind donation/participation to organizations with goal alignment
  - St. Charles Health System Caregivers participated on the COSPA leadership team and general community meetings.
  - St. Charles Health System Caregivers were trained as QPR trainers and provided training to Caregivers and community members.
  - St. Charles will continue to encourage caregivers to bring QPR trainings to nonprofit organizations and civic and religious groups in which they participate.
- Bring educational sessions on suicide prevention to where community members live and work, including St. Charles Health System locations, schools, clinics, resource centers, health departments, etc.
  - A total of 143 trainings have been in the Central Oregon Region and over 2000 individuals have been trained. TRACE's of Central Oregon will continue to offer the trainings and has been managing the trainings since June of 2019. Below you will find quotes from individuals who attended the QPR trainings.





- Explore potential partnerships with local, state and national initiatives to increase suicide prevention and awareness
  - St. Charles was actively engaged in exploring additional suicide prevention trainings and partnerships around the community.
    - In addition to QPR, St. Charles collaborated with other organizations to provide Mental Health First Aid (MHFA), and other trainings aimed at reducing suicide rates.
- Review, analyze and align, where appropriate, suicide prevention and awareness work plans with local, state and national efforts
  - St. Charles worked with the groups listed below to align and streamline efforts:
    - BestCare
    - Confederated Tribes of Warm Springs Native Aspirations Coalition
    - Central Oregon Suicide Prevention Alliance
    - Deschutes County Behavioral Health
    - National Association for Mental Illness (NAMI)
    - Central Oregon Health Council
    - TRACEs

- Further formalize and standardize St. Charles Family Care clinics' processes around routine depression screening, suicide risk assessments and referrals to mental health providers in order to impact more patients
  - o Columbia Suicide Risk Assessment has been implemented in all clinics.

Quotes from individuals who attended QPR trainings. These were either shared via the survey or emailed after the trainings (redacted for privacy).

- I wanted to provide some feedback on the QPR training we did with our group. We really liked the format of a short and to the point training session. We don't have the ability to commit to a long training for everyone and this was a perfect way to get the info out there. One of our advocates talked to me this week and referenced the training from last year specifically not being afraid to just ask the question and has used this recently. Although extensive and in depth training always provides a deeper knowledge, this training offered us a very clear message Ask a question, save a life. JL
- I provided the QPR training to a group in Bend. The weekend following the training, one of the participant's daughter encountered herself with an indirect potential suicidal event. The daughter's friend was experiencing suicidal ideation and potential plans to hurt herself. The participant's daughter asked her for support. Participant exposed her daughter to QPR information she recently was trained. QPR Participant and daughter engaged with person in crisis. QPR was applied and participant's daughter friend received professional service after QPR was implemented. CB
- A few days after the training, I was talking to a fellow church member, and then she started mentioning how her son's girlfriend is struggling and having so many issues. With what I had learned, I kept asking stuff, and by issues she meant having suicidal tendencies. I was all like, well it's too coincidental I just went through this class. I was able to share with her what we learned and then also give her the handouts/tools we got so she could share it with her son's girlfriend. JE
- I now have numbers to give and I feel useful now
- Excellent intro to subject
- today was great. Any more info could we overwhelming
- great trainers! love the qpr, simplified the process and how to approach very important and relevant
- it was great! I feel more empowered.
- nos gusto. Gracias por venir en un domingo
- esta presentacion fue muy interesante y informative
- This was great---my building needed someone else to be trained, so thanks for the opportunity.

- So empowering! I love the perspective presented that preventing suicide does not have to be left to the experts. We still have the dominant paradigm that only certain people who have been through hours and hours of training can talk to someone contemplating suicide. This short session shattered that paradigm, and helped me feel empowered to help those I work with breakthrough as well and not be afraid to reach out. Thank you!
- I wanted to tell you, I used QPR this morning. Yesterday I posted the hotline #'s on Facebook and some info about my monthly training and how much I care about my friends and want them to come to me if they are in a dark place. Later that night I had a friend send me a Facebook message which said, "My heart hurts so bad I feel done" and "I read your post and felt like I should reach out to someone. It stopped me from walking into the ocean last night and I cried myself to sleep instead". She does not live in the area so we made plans to talk by phone later in the day when she got off work and I gathered information for her for Lincoln County mental health and the local crisis hotline over there. I'm so thankful for these skills, and wanted you to hear another positive story. HK

## Appendix II: IRS compliance

The below table indicates each IRS Schedule H (Form 990) regulation and the corresponding page where it can be found.

Definition of community	10
Demographics of community	10
Description of process and methods used to conduct assessment	14
nformation gaps limiting hospital's ability to assess community needs	15
Description of how hospital solicited/took into account input from persons who represent broanterests of the community	
Prioritized description of significant health needs including description of process and criteria used in identification and prioritization of such needs	
Description of potential resources identified to address significant health needs29 and	1 38
nput received on the hospital facility's most recently conducted CHNA	15
An evaluation of the impact of any actions taken since completion of preceding CHNA	32
Adoption by authorized body of hospital facility	6
Made widely available to the public	6

## Appendix III: St. Charles Bend potential community resources<sup>6</sup>

## Significant Need

## **Community Resource**

## Stable Housing & Supports

- Housing
- Housing Supports for High Utilizers
- Homelessness

Bethlehem Inn

**Cascade Youth and Family Center** 

**Central Oregon Intergovernmental Council** 

**Central Oregon Veteran Outreach** 

City Care of Bend

**Council on Aging of Central Oregon** 

Faith-based organizations
Family Access Network (FAN)

**Grandma's House of Central Oregon** 

Habitat for Humanity Housing Works NeighborImpact

**Pacific Crest Affordable Housing** 

Saving Grace—Imagine a Life without Violence

Shepherd's House

**United Way** 

## Address Poverty & Enhance Self Sufficiency

- Living Wage Jobs
- Homelessness
- Poverty
- Cost of healthy foods/food insecurity
- High school graduation

Bethlehem Inn

Better Together Central Oregon Cascade Youth and Family Center Central Oregon Community College

**Central Oregon Intergovernmental Council** 

**Council on Aging of Central Oregon** 

Faith-based organizations

Family Kitchen Housing Works

La Pine Community Kitchen Local area school districts Local business community

Local employment recruitment agencies

NeighborImpact

Oregon State University Cascades Campus State of Oregon Employment Department

**WORKSOURCE** of Oregon

## **Upstream Prevention: Promotion of Individual Well-Being**

- Early Childhood Education & Development
- Childcare
- Immunizations
- ACEs (across the lifespan)

#### **Abilitree**

**Better Together Central Oregon** 

Big Brothers and Big Sisters of Central Oregon

**Boys and Girls Club of Bend** 

**CASA of Central Oregon** 

Cascade Youth and Family Center Central Oregon Community College Central Oregon Disability Network

<sup>&</sup>lt;sup>6</sup> This listing is not meant to be all-encompassing but instead serves as a small sampling of potential resources related to each significant health need.

**Central Oregon Intergovernmental Council Central Oregon Pediatric Associates Council on Aging of Central Oregon Deschutes County Health Department Faith-based organizations** Family Access Network (FAN) **Family Resource Center Grandma's House of Central Oregon Habitat for Humanity Healing Reins** 

**Healthy Beginnings** 

**Healthy Families of the High Desert** 

J Bar J Youth Services

**KIDS Center** 

Kids in the Game

**Latino Community Association** 

Local area medical community

Local area school districts

**Mosaic Medical** 

Mt. Star Family Relief Nursery

Neighborlmpact

**Oregon State University Cascades Campus** 

Parks and Recreation Districts

**Ronald McDonald House Charities** 

Saving Grace—Imagine a Life without Violence St. Charles Health System facilities, clinics and providers

The Center Foundation The Giving Plate **TRACEs** 

**United Way** 

#### **Substance & Alcohol Misuse Prevention & Treatment:**

- Alcohol
- Tobacco
- Other Drugs
- Marijuana

### **Behavioral Health: Increase** Access and Coordination

- Mental Health
- Behavioral Health
- Suicide
- Emotional Health

**BestCare Treatment Center** 

**Deschutes County Health Department** 

**Faith-based organizations** 

Law Enforcement

Local area medical community

St. Charles Health System facilities, clinics and providers

**BestCare Treatment Center** 

**Central Oregon Suicide Prevention Alliance** 

**Deschutes County Health Department** 

Law Enforcement

Local area medical community

**Mosaic Medical** 

**NAMI Central Oregon** 

St. Charles Health System facilities, clinics and providers

## **Promote Enhanced Physical Health Across Communities**

- CVD
- Diabetes
- Obesity
- Preventable Diseases

**Advantage Dental Boys and Girls Club of Bend Deschutes County Health Department Faith-based organizations** Family Access Network (FAN) **Family Resource Center High Desert Food and Farm Alliance Kemple Children's Dental Clinic** Local area dental providers Local area medical community Local area school districts **Mosaic Medical** NeighborImpact **OSU Extensions Parks and Recreation Districts School Districts** St. Charles Health System facilities, clinics and providers **The Giving Plate United Way**